



DATASHEET

EA-PUB 10000 6U

Programmable Bidirectional DC Power Supply



EA-PUB 10000 6U 60 KW

Programmable bidirectional DC power supply



Features

- Wide range input: 380 V 480 V, ±10%, 3ph AC
- Active Power Factor Correction, typical 0.99
- Bidirectional power supply, 2-quadrants in source and sink
- In load operation, regenerative with energy recovery into the grid
- Very high efficiency of up to over 96%
- High performance with up to 60 kW per unit
- Voltages from 0 360 V up to 0 2000 V
- Currents from 0 80 A up to 0 480 A
- Flexible power regulated DC output/input stages (autoranging)
- Regulation modes CV, CC, CP, CR with fast crossover
- Digital regulation, high resolution with 16bit ADCs and DACs, selection of control speed: Normal, Fast, Slow

- Galvanically isolated Share-Bus for parallel operation of all power classes in the 10000 series
- Master-Slave-Bus for parallel operation of up to 64 units of all power classes in the 10000 series
- Integrated function generator with predefined curves
- Predefined automotive test procedures for LV123, LV124 and LV148
- Integrated Battery test mode, battery and fuel cell simulation
- Photovoltaics test mode, EN 50530, MPPT
- Command languages and drivers: SCPI and ModBus, LabVIEW, IVI

Built-in interfaces

- USB
- Ethernet
- Analog
- Master-Slave-Bus
- Share-Bus
- USB Front panel

Optional interfaces

- CAN
- CANopen
- RS232
- Profibus
- EtherCAT
- Profinet, with one or two ports
- Modbus, with one or two ports
- Ethernet, with one or two ports

Software

- EA-Power Control
- EA-Battery Simulator

Options

■ Water Cooling in stainless steel

Technical data

General specifications			
AC input			
Voltage, Phases	380 V - 480 V ±10%, 3ph AC		
Frequency	45 - 65 Hz		
Power factor	ca. 0.99		
Leakage current	<10 mA		
Phase current	≤110 A @ 400 V AC		
Overvoltage category			
DC output static	2		
Load regulation CV	≤0.05% FS (0 - 100% load, constant output voltage and constant temperature)		
Line regulation CV	≤0.01% FS (208 V - 480 V AC ±10% supply voltage, constant lemperature)		
Stability CV			
Temperature coefficient CV	≤0.02% FS (during 8 h of operation, after 30 minutes warm-up, at constant output voltage, load and temperature)		
	≤30ppm/°C (after 30 minutes of warm-up)		
Compensation (remote sense)	≤5% U _{Nominal}		
Load regulation CC	≤0.1% FS (0 - 100% load, constant output voltage and constant temperature)		
Line regulation CC	≤0.01% FS (208 V - 480 V AC ±10% supply voltage, constant load and constant temperature)		
Stability CC	≤0.02% FS (during 8 h of operation, after 30 minutes warm-up, at constant output voltage, load and temperature)		
Temperature coefficient CC	≤50ppm/°C (after 30 minutes of warm-up)		
Load regulation CP	≤0.3% FS (0 - 100% load, constant output voltage and constant temperature)		
Load regulation CR	<0.3% FS + 0.1% FS current (0 - 100% load, constant output voltage and constant temperature)		
Protective functions			
OVP	Overvoltage protection, adjustable 0 - 110% U _{Nominal}		
OCP	Overcurrent protection, adjustable 0 - 110% I _{Nominal}		
OPP	Overpower protection, adjustable 0 - 110% P _{Nominal}		
OT	Overtemperature protection (DC output shuts down in case of insufficient cooling)		
DC output dynamic			
Rise time 10 - 90% CV	≤10 ms		
Fall time 90 - 10% CV	≤10 ms		
Rise time 10 - 90% CC	≤2 ms		
Fall time 90 - 10% CC	≤2 ms		
Display accuracy			
Voltage	≤0.05% FS		
Current	≤0.1% FS		
Insulation			
AC input to DC output	3750 Vrms (1 minute, creepage distance >8 mm)		
AC input to case (PE)	2500 Vrms		
DC output to case (PE)	Depending on the model, see model tables		
DC output to interfaces	1000 V DC (models up to 360 V output), 1500 V DC (models from 500 V output)		
Interfaces digital			
Built-in, galvanically isolated	USB, Ethernet (100 MBit), USB front panel, all for communication		
Optional, galvanically isolated	CAN, CANopen, RS232, ModBus TCP, Profinet, Profibus, EtherCAT, Ethernet		
Interfaces analog			
Built-in, galvanically isolated	15 pole D-Sub		

General specifications				
Signal range	0 - 10 V or 0 - 5 V (switchable)			
Inputs	U, I, P, R, remote control on/off, DC output on/off, resistance mode on/off			
Outputs	Monitor U and I, alarms, reference voltage, DC output status, CV/CC regulation mode			
Accuracy U / I / P / R	0 - 10 V: ≤0.2%, 0 - 5 V: ≤0.4%			
Device configuration				
Parallel operation	Up to 64 units of any power class in series 10000, with Master-Slave-Bus and Share-Bus			
Safety and EMC				
Safety	EN 61010-1 IEC 61010-1 UL 61010-1 CSA C22.2 No 61010-1 BS EN 61010-1			
EMC	EN 55011, class B CISPR 11, class B FCC 47 CFR part 15B, unintentional radiator, class B EN 61326-1 include tests according to: - EN 61000-4-2 - EN 61000-4-3 - EN 61000-4-5 - EN 61000-4-6			
Safety protection class	1			
Ingress Protection	IP20			
Environmental conditions				
Operating temperature	0 - 50 °C (32 - 122 °F)			
Storage temperature	-20 - 70 °C (-4 - 158 °F)			
Humidity	≤80% relative humidity, non-condensing			
Altitude	≤2000 m (≤6,600 ft)			
Pollution degree	2			
Mechanical construction				
Cooling	Forced air flow from front to rear (temperature controlled fans), optional water cooling			
Dimensions (W x H x D)	Enclosure: 19" x 6U x 668 mm (26.3 in)			
Maight	76 kg (168 lb)			
Weight	7 0 Kg (100 lb)			

Technical specifications	PUB 10360-480	PUB 10500-360	PUB 10750-240	PUB 10920-250
DC output				
Voltage range	0 - 360 V	0 - 500 V	0 - 750 V	0 - 920 V
Ripple in CV (rms)	≤55 mV (BW 300 kHz)	≤70 mV (BW 300 kHz)	≤200 mV (BW 300 kHz)	≤250 mV (BW 300 kHz)
Ripple in CV (pp)	≤320 mV (BW 20 MHz)	≤350 mV (BW 20 MHz)	≤800 mV (BW 20 MHz)	≤1200 mV (BW 20 MHz)
U _{Min} for I _{Max} (sink)	2.5 V	1.1 V	1.2 V	2 V
Current range	0 - 480 A	0 - 360 A	0 - 240 A	0 - 250 A
Power range	0 - 60000 W	0 - 60000 W	0 - 60000 W	0 - 60000 W
Resistance range	0.025 Ω - 45 Ω	0.04 Ω - 85 Ω	0.1 Ω - 185 Ω	0.125 Ω - 275 Ω
Output capacitance	3480 μF	1560µF	765 μF	465 μF
Efficiency sink/source (up to)	95.8% *1	96.5% *1	96.5% *1	96.5% *1
Insulation				
Negative DC pole <-> PE	±1000 V DC	±1500 V DC	±1500 V DC	±1500 V DC
Positive DC pole <-> PE	+1000 V DC	+2000 V DC	+2000 V DC	+2000 V DC
Article numbers				
Standard	01123011	01123012	01123013	01123014
Standard + Water Cooling				

^{*1} At 100% power and 100% output voltage

Technical specifications	PUB 11000-160	PUB 11500-120	PUB 12000-80	
DC output				
Voltage range	0 - 1000 V	0 - 1500 V	0 - 2000 V	
Ripple in CV (rms)	≤300 mV (BW 300 kHz)	≤400 mV (BW 300 kHz)	≤500 mV (BW 300 kHz)	
Ripple in CV (pp)	≤1600 mV (BW 20 MHz)	≤2400 mV (BW 20 MHz)	≤3000 mV (BW 20 MHz)	
U _{Min} for I _{Max} (sink)	3.4 V	3.2 V	3.7 V	
Current range	0 - 160 A	0 - 120 A	0 - 80 A	
Power range	0 - 60000 W	0 - 60000 W	0 - 60000 W	
Resistance range	0.2 Ω - 325 Ω	0.4 Ω - 750 Ω	0.85 Ω - 1350 Ω	
Output capacitance	387 μF	173 μF	85 μF	
Efficiency sink/source (up to)	95.8% *1	96.5% *1	96.5% *1	
Insulation				
Negative DC pole <-> PE	±1500 V DC	±1500 V DC	±1500 V DC	
Positive DC pole <-> PE	+2000 V DC	+2000 V DC	+2000 V DC	
Article numbers				
Standard	01123015	01123016	01123017	
Standard + Water Cooling				

^{*1} At 100% power and 100% output voltage

General

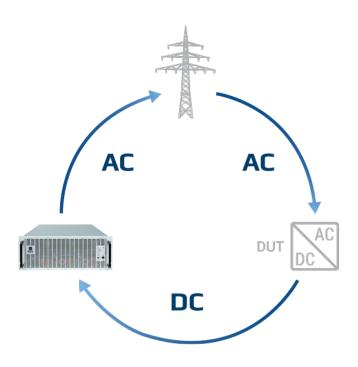
The bidirectional DC laboratory power supplies in the PUB 10000 series from EA Elektro-Automatik are two quadrant devices which can perform the function of a power supply (source) as well as that of an electronic load (sink). In sink mode the device is regenerative and feeds the energy back into the local grid with an efficiency of up to over 96%. The PUB 10000 series includes single and three phase units which, together with the wide input range, allows use with practically all global mains voltages. The DC voltages and currents are determined by the application and the spectrum ranges from 0 - 60 V to 0 - 2000 V and from 0 - 40 A up to 0 - 1000 A in a single device. The DC supply operates as a flexible output stage with a constant power characteristic (autoranging) with a wide voltage and current range. To achieve higher power and current all units are equipped with a master-slave bus. This enables up to 64 parallel connected devices to be combined into one system which can provide up to 3840 kW and 64000 A. Such a system works as a single unit and can use different power classes, only the voltage class must remain constant. In this way a user can construct a 150 kW system from two 60 kW 6U and one 30 kW 4U device from the PUB 10000 range. Furthermore, typical laboratory functionality is provided. This includes an extensive function generator, alarm and warning management, various optional industrial interfaces, software solutions and many more functions.

AC connection

The DC power supplies in the PUB 10000 series with 60 kW are equipped with an active PFC which provides a high efficiency at a low energy consumption. Furthermore, the devices in this series provide a wide input voltage range. It reaches from 380 - 480 V with 3-phases. Hence the devices can be operated in the majority of global grids.

Energy recovery

The energy consumed in load mode is fed back into the connected grid with an efficiency of up to over 96%. As the energy is not converted to heat as in other loads, the energy costs are reduced. In addition, the devices generate less heat requiring less cost intensive air conditioning. One device can already be sufficient for a while range of applications, reducing investment and installation costs.



The principle of energy recovery

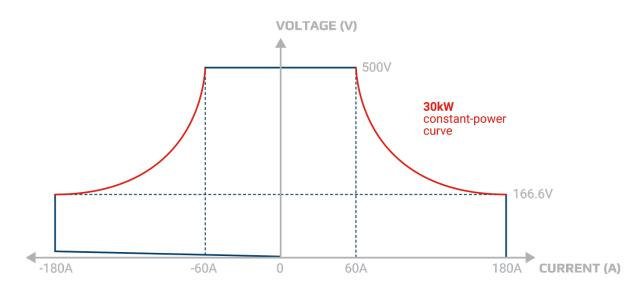
The figure above demonstrates, based on a typical application, how a "device under test" consumes energy from the mains, converts it to DC and feeds that into an EA device. The bidirectional power supply PUB 10000 converts this energy back into an AC current and feeds it back into the grid.

DC output

The output of the bidirectional power supply PUB 10000 with 60 kW with a DC voltage of 0 - 360 V up to 0 - 2000 V allows positive and negative currents of 0 - 80 A up to 0 - 480 A as a twoquadrant device. The flexible output stages (autoranging) provide the user with a wide voltage, current and power range and hence a wider field of working than traditional power supplies.

DC connection

Connection of the DC output is via a copper rail on the back side of the device. If a system with higher performance is required, the devices are simply connected in parallel. With minimal effort devices can be linked with the vertical copper rails. A cover for contact protection is provided.



The principle of autoranging

"Autoranging" is a term when a bidirectional programmable DC power supply automatically offers a wide output and input range of both, voltage and current, to maintain full power across a wide operation range. This type of solution allows the use of a single unit to address multiple voltage and current combinations.

Function generator

All models in the PUB 10000 series are equipped with a function generator. This allows waveforms such as sine, triangle, square or trapezoid to be simply called up and applied to either the voltage or the current. A ramp function and a arbitrary generator allow voltage and current progression to be freely programmable. Test sequences for repeated tests can be saved and reloaded when needed, which saves time. With a LUT allows IU reference lines to be stored. For simulation of a photovoltaics system or fuel cells, adaptable tables are provided. With the integrated and adjustable PV characteristics curve EN 50530 various solar modules can be defined and entire day trend progression can be simulated. Conclusion: the user is supported by a multitude of useful functions.

Interfaces

As standard, 10000s series devices are fitted with the most important interfaces and ports which are all galvanically isolated from the DC input. There is an analog interface which can be parameterized for input and output, control and monitoring, of 0 - 5 V or 0 - 10 V for voltage, current, power and resistance, assorted inputs and outputs as well as USB and Ethernet ports. Further optional industrial interface for plug & play slot complete the portfolio:


- CAN
- CANopen
- RS232
- Profibus
- EtherCAT
- Profinet, with one or two ports
- Modbus, with one or two ports
- Ethernet, with one or two ports

High performance systems

High power applications can be covered with high power systems of up to 3840 kW. These are achieved by using the DC outputs of multiple PUB 10000 devices with vertical copper rails in parallel. Thus, a 19" cabinet with 42 U can provide a system with 300 kW occupying only 0.6 \mbox{m}^2 (6.5 sqft) of floor space. The Master-Slave-Bus allows for up to 13 cabinets with a maximum of 64 units with 60 kW each to behave as one unit.

Master-Slave-Bus and Share-Bus

If the integrated Master-Slave-Bus and Share-Bus are used, a multi device system behaves as a single device. The Master-Slave-Bus and Share-Bus are simply connected between each device. With the Master-Slave-Bus the system data, such as total power and total current, are collected and shown on the master device. Warnings and alarms of the slave devices are shown clearly in the display. The Share-Bus equal load distribution to the individual devices.



Example representation

In this illustration you can see a fully assembled and wired 240 kW system

Applications

Battery test for electro mobility

A typical application for the bidirectional power supplies from EA Elektro-Automatik is the testing of the electrical characteristics of a battery. The wide application spectrum covers cell, module or pack tests, the determination of the SOH (State-of-Health) for a second life classification as well as the End-of-Line (EOL) test. These applications put many demands on power electronics which are fulfilled by the PUB 10000 range. The excellent features of this device range are: measurement of voltage and current with the required accuracy and performance, reproducibility and reliability of these data and the flexible usability. Whether in an automated test system or in an integrated battery test, all possibilities are open to the user. Furthermore, the devices are clearly economical with efficiencies of up to over 96%.

Battery simulation

Additional applications include the simulation of batteries as single cells, modules, or packs. These simulations aid in the optimal configuration of energy storage as well as the supplied components under test. Wherever reproducible data are needed a battery simulator is the first choice. Also, the use of a power source as simulator provides protection for the connected consuming component. The overcurrent protection (OCP) can, like a safety fuse, switch off the output and generate an alarm. The voltage can be monitored and can, if over or under limits, trigger various functions, and also generate warnings and alarms. Thus, many integrated functions can be safely performed.

Fuel cell test

The devices in the PUB 10000 range may be used for testing the electrical features of fuel cells, fuel cell stacks and fuel cell systems. Here they generate highly accurate and reproducible results in all electrical modes. To test the resistance, performance, and active life of a fuel cell quickly and economically users can readily incorporate the devices into an automatic test system. The feedback capability guarantees high level of energy and cost efficiency. If higher currents are needed for testing a complete fuel cell system, then multiple devices can be connected in parallel in a master-slave system. High accuracy and performance are maintained here.

On-board charger test

In an on-board charger (OBC) test the electrical features must be tested under various conditions. This requires a flexible test system which also provides test data. With the sequencing and logging functions of the software EA-Power Control it allows data to be exported and saved. In this way applications can instantly generate reproducible test results based on dynamic and highly accurate set point and measurement data. To avoid competition between two separate control loops of the device under test (DUT) and the testing device, the voltage regulation speed of the bidirectional power supply is adjustable. The modes Normal, Fast and Slow allow the PUB 10000 devices to be adapted the control characteristics of the on-board charger.


Solar array simulation

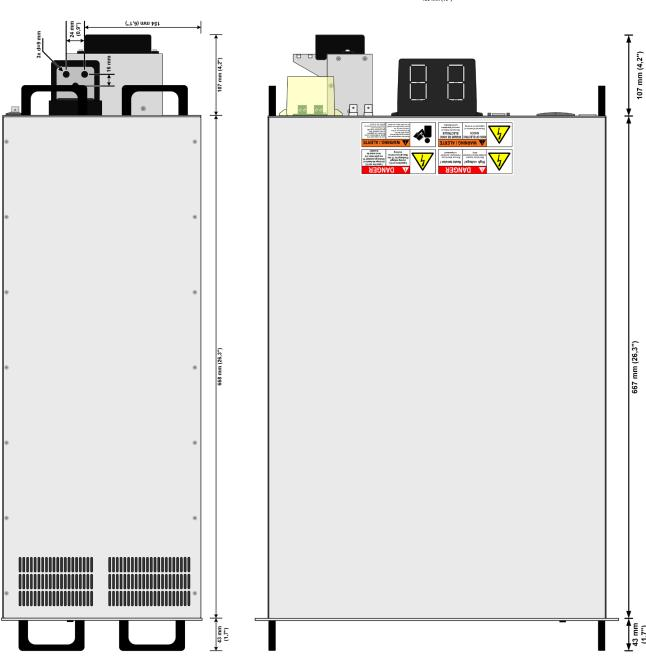
The programmable power supplies of the PUB 10000 range are highly suited to use as test systems for PV inverters as they can provide the necessary simulation for solar panels. Users can quickly access simulation models according to EN 50530 or Sandia while it supports diverse solar panel types. Parameters such as irradiation (varying with shadows), panel technology and temperature can be included. Thus the devices can test all the relevant electrical features of a PV inverter including the important efficiency value. The high resolution of 16-bit technology and a high sampling rate enable the programmable power supply to deliver accurate results which can be documented and saved to an Excel file.

Battery recycling


The bidirectional power supplies of the PSB 10000 range enable retired batteries from electric vehicles to be considered for a possible further use. Assessment of the battery pack starts with a State of Health (SOH) check to determine if a second life is feasible. This standard integral function can be initiated with one clic. If this check shows too little rest capacity, then the battery must be fully discharged before recycling. The autoranging of the devices guarantees the maximum possible total discharge though the high load current, even with voltages under 2 V. The mains feedback to the power grid up to 96% or more efficiency makes this process highly cost effective.

Technical drawings PUB 10000 6U



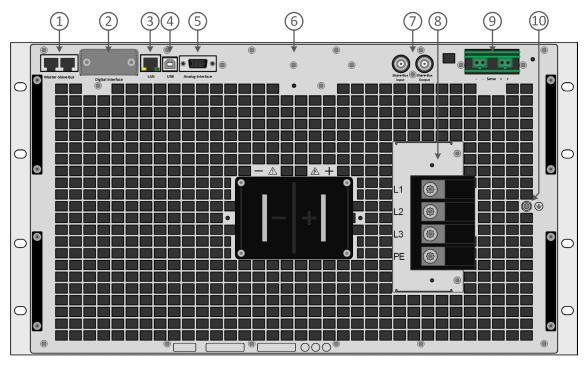


Front panel description PUB 10000 6U



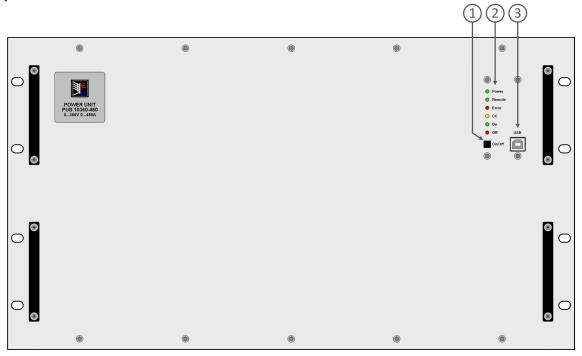
- 1. On / Off push-button
- 2. LED status display
- 3. USB Interface

Rear panel description PUB 10000 6U



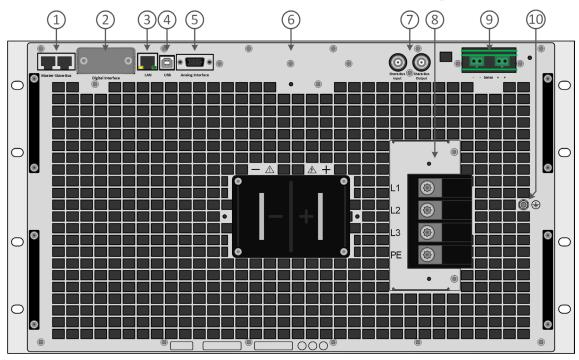
- 1. Master-Slave-Bus connectors to set up a system for parallel connection
- 2. Slot for interfaces
- 3. Ethernet interface
- 4. USB interface
- 5. Connector (DB15 female) for isolated analog programming, monitoring and other functions
- 6. DC output connector (copper blades)
- 7. Share-Bus connectors to set up a system for parallel connection
- 8. AC input connector
- 9. Remote sense connectors
- 10. Grounding connection screw (PE)

Front panel description PUB 10000 6U with Water Cooling option



- 1. On / Off push-button
- 2. LED status display
- 3. USB Interface

Rear panel description PUB 10000 6U with Water Cooling option



- 1. Master-Slave-Bus connectors to set up a system for parallel connection
- 2. Slot for interfaces
- 3. Ethernet interface
- 4. USB interface
- $5. \ \ Connector \ (DB15 \ female) \ for \ isolated \ analog \ programming, \ monitoring \ and \ other \ functions$
- 6. DC output connector (copper blades)
- 7. Share-Bus connectors to set up a system for parallel connection
- 8. AC input connector
- 9. Remote sense connectors
- 10. Grounding connection screw (PE)

EA Elektro-Automatik GmbH & Co. KG

Helmholtzstr. 31-37 41747 Viersen

Phone +49 2162 3785 - 0 Fax +49 2162 1623 - 0 ea1974@elektroautomatik.com

www.elektroautomatik.com

EA Elektro-Automatik Inc.

9845 Via Pasar San Diego, CA 92126 USA

Phone +1 (858) 836 1300

sales@elektroautomatik.com

www.eapowered.com

